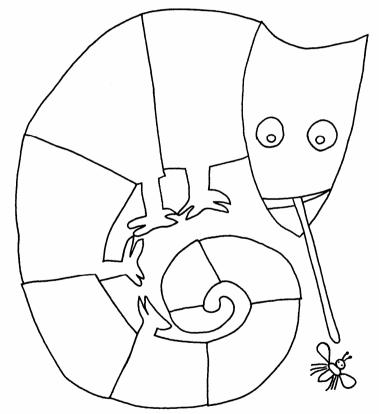

My name: _____





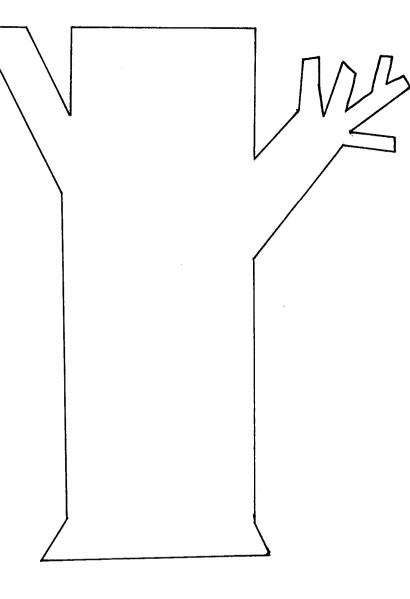
That is a chameleon. It can change its colour.


Paint it!



a book from Eric Carle

http://vs-material.wegerer.at/



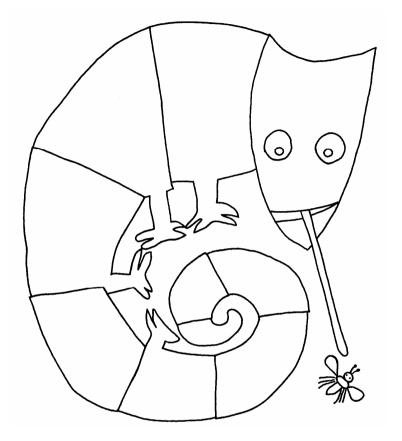


It moved onto a brown tree and turned brownish.

Paint the tree!


Then it moved on a red flower and turned reddish.

Paint the flower !



When the chameleon was hungry, it sat still and waited.


Only its eyes moved- up and down and sideways- until it spotted a fly.



But one day the chameleon saw a zoo. It had never seen so many beautiful animals. Find the english words for the animals ! I wish I could be a little bit like a

flamingo.

And the wish came true.



I wish I could be a little bit like a fox.

Try to paint it !

Try to paint it!

I wish I could be a little bit like a fish.

I wish I could be a little bit like a deer.



Try to paint it !

Try to paint it!

I wish I could hide in a shell like a turtle.


I wish I could be strong like an elefant.



Try to paint it!

Try to paint it!

I wish I could be like people.

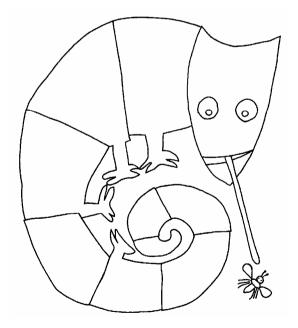


That's the Mixed-Up chameleon. **Try to** paint it!


The chameleon was very hungry. It was a little bit of this and it was a little bit of that.

But it couldn't catch the fly.

I wish I could be myself. And the wish came true.



And it caught the fly!



Diese Chamäleons auf Folie kopieren. Jeder Schüler erhält ein Chamäleon. Wenn die Schüler den Baum und die Blume angemalt haben können sie das Chamäleon darauf legen und sehen welche Farbe es hat.